

Product data sheet Characteristics

ABL8RPS24100

regulated SMPS - 1 or 2-phase - 100..500 V - 24 V - 10 A





Main

Range of product	Modicon Power Supply
Product or component type	Power supply
Power supply type	Regulated switch mode
Nominal input voltage	100120 V AC single phase, terminal(s): N-L1 200500 V AC phase to phase, terminal(s): L1-L2
Input voltage limits	170550 V AC 85132 V AC
Rated power in W	240 W
Output voltage	24 V DC
Power supply output current	10 A
Permissible temporary current boost	1.5 x ln (for 4 s)
Anti-harmonic filter	Low frequency harmonic currents

Complementary

o o mpromornary			
Inrush current	30 A		
Power factor	0.68 at 240 V AC		
	0.69 at 120 V AC		
Efficiency	87 %		
Output voltage adjustment	2428.8 V adjustable		
Power dissipation in W	31 W		
Provided equipment	Power factor correction filter conforming to IEC 61000-3-2		
Output protection type	Against overload, protection technology: manual or automatic reset Against overvoltage, protection technology: 3032 V, manual reset Against short-circuits, protection technology: manual or automatic reset Against undervoltage, protection technology: tripping if U < 21.6 V Thermal, protection technology: automatic reset		
Connections - terminals	Removable screw terminal block: 2 x 2.5 mm², for diagnostic relay Screw type terminals: 3 x 0.53 x 4 mm², (AWG 22AWG 12) for input connection Screw type terminals: 1 x 0.51 x 4 mm², (AWG 22AWG 12) for input ground connection Screw type terminals: 4 x 0.54 x 4 mm², (AWG 22AWG 12) for output connection Screw type terminals: 1 x 0.51 x 4 mm², (AWG 22AWG 12) for output ground connection		
Status LED	LED (green and red)output voltage LED (green, red and orange)output current		
Depth	145 mm		
Height	125 mm		
Width	86 mm		
Net weight	1 kg		
Output coupling	Parallel Series		
Marking	CE		
Mounting support	35 x 7.5 mm symmetrical DIN rail 35 x 15 mm symmetrical DIN rail		

Operating position	Vertical		
Supply	SELV conforming to EN/IEC 60950-1 SELV conforming to EN/IEC 60204-1 SELV conforming to IEC 60364-4-41		
Environment			
Standards	UL 508 CSA C22.2 No 60950-1 EN/IEC 62368-1		
Product certifications	CCSAus EAC KC RCM UL		
Environmental characteristic	EMC conforming to EN 61000-6-1 EMC conforming to EN 61000-6-3 EMC conforming to EN 55024 EMC conforming to EN/IEC 61000-6-4 EMC conforming to EN/IEC 61204-3 Safety conforming to EN/IEC 60950-1 Safety conforming to EN/IEC 61204-3		
Operating altitude	2000 m		
IP degree of protection	IP20 conforming to EN/IEC 60529		
Ambient air temperature for operation	5060 °C (with derating factor) -2550 °C (without)		
Ambient air temperature for storage	-4070 °C		
Relative humidity	090 % during operation 095 % in storage		
Electrical energy source class conforming to IEC 62368-1	ES1		
Dielectric strength	3500 V between input and ground 4000 V between input and output 500 V between output and ground		
Packing Units			
Package 1 Weight	1.657 kg		
Package 1 Height	1.100 dm		
Package 1 width	1.670 dm		
Package 1 Length	1.820 dm		
Offer Sustainability			
Sustainable offer status	Green Premium product		
REACh Regulation	REACh Declaration		

Sustainable offer status	Green Premium product		
REACh Regulation	☑ REACh Declaration		
EU RoHS Directive	Pro-active compliance (Product out of EU RoHS legal scope) [™] EU RoHS Declaration		
Mercury free	Yes		
RoHS exemption information	₫Yes		
China RoHS Regulation	[☑] China RoHS Declaration		
Environmental Disclosure	Product Environmental Profile		
Circularity Profile	End Of Life Information		
PVC free	Yes		

Contractual warranty

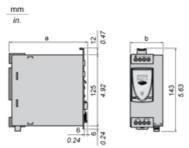
Warranty 18 months	
--------------------	--

Product data sheet Dimensions Drawings

ABL8RPS24100

Regulated Switch Mode Power Supplies

Dimensions

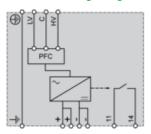


ABL 8	a in mm	a in in.	b in mm	b in in.
RPS24030	125	4.92	45	1.77
RPS24050	125	4.92	56	2.20
RPS24100	145	5.71	86	3.39
RPM24200	145	5.71	146	5.75
WPS24200	160	6.30	96	3.78
WPS24400	160	6.30	166	6.54

ABL8RPS24100

Regulated Switch Mode Power Supply

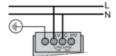
Internal Wiring Diagram



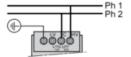
Regulated Switch Mode Power Supply

Line Supply Wiring Diagram

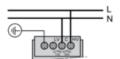
Single-phase (L-N) 100 to 120 V



Phase-to-phase (L1-L2) 200 to 500 V



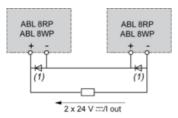
Single-phase (L-N) 200 to 500 V



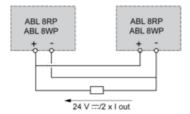
Regulated Switch Mode Power Supplies

Series or Parallel Connection

Series Connection



(1) Two Shottky diodes Imin = power supply In and Vmin = 50 V Parallel Connection



Family	Series	Parallel
ABL 8RPS/8RPM/8WPS	2 products max. (1)	2 products max.

NOTE: Series or parallel connection is only recommended for products with identical references.

For better availability, the power supplies can also be connected in parallel using the ABL8RED24400 Redundancy module.

ABL8RPS24100

Product data sheet Performance Curves

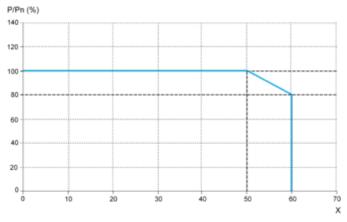
Regulated Switch Mode Power Supplies

Derating

The ambient temperature is a determining factor that limits the power an electronic power supply can deliver continuously. If the temperature around the electronic components is too high, their life will be significantly reduced.

The nominal ambient temperature for the Universal range of Phaseo power supplies is 50°C. Above this temperature, derating is necessary up to a maximum temperature of 60°C.

The graph below shows the power (in relation to the nominal power) that the power supply can deliver continuously, depending on the ambient temperature.



X Maximum operating temperature (°C)

ABL 8RPM, ABL 8RPS, ABL 8WPS mounted vertically

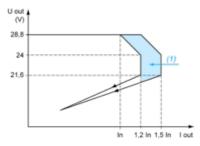
Derating should be considered in extreme operating conditions:

- Intensive operation (output current permanently close to the nominal current, combined with a high ambient temperature)
- Output voltage set above 24 Vdc (to compensate for line voltage drops, for example)
- · Parallel connection to increase the total power

Regulated Switch Mode Power Supply

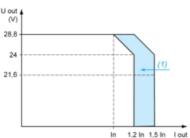
Load Limit

Manual Reset Protection Mode



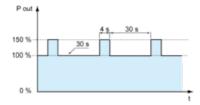
(1) Boost 4s

Automatic Reset Protection Mode



(1) Boost 4s

"Boost" Repeat Accuracy



This type of operation is described in detail in the user manual, which can be downloaded from the website.